

CloudEngine S5735-L-V2 Series Switches Datasheet

Huawei CloudEngine S5735-L-V2 series are simplified gigabit Ethernet switches that provide 8/10/16/24/48 x GE downlink ports, 4 x GE or 10GE uplink ports and 2 x 12GE dedicated stack ports

Introduction

CloudEngine S5735-L-V2 series switches are ideal for scenarios such as enterprise campus network access and gigabit to the desktop. Built on next-generation, high-performance hardware and software platform, CloudEngine S5735-L-V2 switches stand out with compelling features such as intelligent stack (iStack), flexible Ethernet networking, and diversified security control. They support multiple Layer 3 routing protocols and provide high performance and service processing capabilities.

Product Overview

Models and Appearances

The following models are available in the CloudEngine S5735-L-V2 series.

Models and appearances of the CloudEngine S5735-L-V2 series

Models and Appearances	Description
CloudEngine S5735-L8T4S-A-V2	 8 x 10/100/1000Base-T ports, 4 x GE SFP ports AC power supply Forwarding performance: 18 Mpps Switching capacity: 24 Gbps/520 Gbps*
CloudEngine S5735-L8P4S-A-V2	 8 x 10/100/1000Base-T ports, 4 x GE SFP ports AC power supply PoE+ Forwarding performance: 18 Mpps Switching capacity: 24 Gbps/520 Gbps*
CloudEngine S5735-L8T4X-QA-V2	 8 x 10/100/1000Base-T ports, 4 x 10GE SFP+ ports AC power supply Forwarding performance: 72 Mpps Switching capacity: 96 Gbps/520Gbps*
CloudEngine S5735-L8P4X-QA-V2	 8 x 10/100/1000Base-T ports, 4 x 10GE SFP+ ports AC power supply PoE+

Models and Appearances	Description
	 Forwarding performance: 72 Mpps Switching capacity: 96 Gbps/520 Gbps*
CloudEngine S5735-L10T4X-A-V2	 10 x 10/100/1000Base-T ports, 4 x 10 GE SFP+ ports AC power supply Forwarding performance: 75 Mpps Switching capacity: 100 Gbps/520 Gbps*
CloudEngine S5735-L8P2T4X-A-V2	 8 x 10/100/1000Base-T ports(PoE+), 2 x 10/100/1000Base-T ports, 4 x 10 GE SFP+ ports AC power supply Forwarding performance: 75 Mpps Switching capacity: 100 Gbps/520 Gbps*
CloudEngine S5735-L10T4X-TA-V2**	 10 x 10/100/1000Base-T ports, 4 x 10 GE SFP+ ports AC power supply Forwarding performance: 75 Mpps Switching capacity: 100 Gbps/520 Gbps*
CloudEngine S5735-L8P2T4X-TA-V2**	 8 x 10/100/1000Base-T ports(PoE+), 2 x 10/100/1000Base-T ports, 4 x 10 GE SFP+ ports AC power supply Forwarding performance: 75 Mpps Switching capacity: 100 Gbps/520 Gbps*
CloudEngine S5735-L16T4S-A-V2	 16 x 10/100/1000Base-T ports, 4 x GE SFP ports AC power supply Forwarding performance: 30 Mpps Switching capacity: 40 Gbps/520 Gbps*
CloudEngine S5735-L16T4X-QA-V2	 16 x 10/100/1000Base-T ports, 4 x 10GE SFP+ ports AC power supply Forwarding performance: 84 Mpps Switching capacity: 112 Gbps/520 Gbps*
CloudEngine S5735-L24T4S-A-V2	 24 x 10/100/1000Base-T ports, 4 x GE SFP ports AC power supply Forwarding performance: 42 Mpps Switching capacity: 56 Gbps/520 Gbps*
CloudEngine S5735-L24P4S-A-V2	 24 x 10/100/1000Base-T ports, 4 x GE SFP ports AC power supply PoE+ Forwarding performance: 42 Mpps Switching capacity: 56 Gbps/520 Gbps*
CloudEngine S5735-L24T4X-QA-V2	 24 x 10/100/1000Base-T ports, 4 x 10 GE SFP+ ports AC power supply Forwarding performance: 96 Mpps Switching capacity: 128 Gbps/520 Gbps*

Models and Appearances	Description
CloudEngine S5735-L24T4XE-A-V2	 24 x 10/100/1000Base-T ports, 4 x 10 GE SFP+ ports, 2 stack ports AC power supply Forwarding performance: 132 Mpps Switching capacity: 176 Gbps/520 Gbps*
CloudEngine S5735-L24T4XE-D-V2	 24 x 10/100/1000Base-T ports, 4 x 10GE SFP+ ports, 2 x 12GE stack ports DC power supply Forwarding performance: 132 Mpps Switching capacity: 176 Gbps/520 Gbps*
CloudEngine S5735-L24P4XE-A-V2	 24 x 10/100/1000Base-T ports, 4 x 10GE SFP+ ports, 2 x 12GE stack ports AC power supply PoE+ Forwarding performance: 132 Mpps Switching capacity: 176 Gbps/520 Gbps*
CloudEngine S5735-L24P4XE-TA-V2**	 24 x 10/100/1000Base-T ports, 4 x 10GE SFP+ ports, 2 x12GE stack ports AC power supply PoE+ Forwarding performance: 132 Mpps Switching capacity: 176 Gbps/520 Gbps*
CloudEngine S5735-L48T4S-A-V2	 48 x 10/100/1000Base-T ports, 4 x GE SFP ports AC power supply Forwarding performance: 78 Mpps Switching capacity: 104 Gbps/520 Gbps*
CloudEngine S5735-L48LP4S-A-V2	 48 x 10/100/1000Base-T ports, 4 x GE SFP ports AC power supply PoE+ Forwarding performance: 78 Mpps Switching capacity: 104 Gbps/520 Gbps*
CloudEngine S5735-L48T4XE-A-V2	 48 x 10/100/1000Base-T ports, 4 x 10 GE SFP+ ports, 2 x12GE stack ports AC power supply Forwarding performance: 168 Mpps Switching capacity: 224 Gbps/520 Gbps*
CloudEngine S5735-L48T4XE-TA-V2**	 48 x 10/100/1000Base-T ports, 4 x 10 GE SFP+ ports, 2 x12GE stack ports AC power supply Forwarding performance: 168 Mpps Switching capacity: 224 Gbps/520 Gbps*
CloudEngine S5735-L48T4XE-D-V2	 48 x 10/100/1000Base-T ports, 4 x 10 GE SFP+ ports, 2 x12GE stack ports DC power supply Forwarding performance: 168 Mpps Switching capacity: 224 Gbps/520 Gbps*
CloudEngine S5735-L48P4XE-A-V2	 48 x 10/100/1000Base-T ports, 4 x 10 GE SFP+ ports, 2 x 12GE stack ports AC power supply PoE+

Models and Appearances	Description		
	 Forwarding performance: 168 Mpps Switching capacity: 224 Gbps/520 Gbps* 		
CloudEngine S5735-L48LP4XE-A-V2	 48 x 10/100/1000Base-T ports, 4 x 10 GE SFP+ ports, 2 x12GE stack ports AC power supply PoE+ Forwarding performance: 168 Mpps Switching capacity: 224 Gbps/520 Gbps* 		

*Note: The value before the slash (/) refers to the device's switching capability, while the value after the slash (/) means the system's switching capability.

**Note: '-T' means Hardware Trust Module(HTM), support hardware root of trust and measurement startup.

Power Supply

Technical specifications of the power supplies applicable to the CloudEngine S5735-L-V2 series

Power Module	Technical Specifications	Applied Switch Model
	 Dimensions (H x W x D): 40 mm x 66 mm x 215 mm Weight: 1.1 kg (2.43 lb) Rated input voltage range: – 100 V AC to 130 V AC, 50/60 Hz 	CloudEngine S5735-L48P4XE-A-V2
PAC1000S56-EB	 200 V AC to 240 V AC, 50/60 Hz 240 V DC Maximum input voltage range: 90 V AC to 290 V AC, 45 Hz to 66 Hz 190 V DC to 290 V DC Input current: 100 V AC to 130 V AC: 12 A 200 V AC to 240 V AC: 8 A 	
	 240 V DC: 8 A Maximum output current: 100 V AC to 130 V AC input: 12 A 200 V AC to 240 V AC input and 240 V DC input: 8 A 240V DC: 8 A Maximum output power: Total power: 900 W (100 V AC to 130 V AC input)/1000 W (200 V AC to 240 V AC input and 240 V DC input) Hot swap: Supported 	

CloudEngine S5735-L48P4XE-A-V2 is a PoE switch. It has one power module slot, which can have a 1000 W PoE power module installed.

The following table lists its power supply configurations.

Power supply configurations of CloudEngine S5735-L48P4XE-A-V2

Power Module Available PoE Power	Maximum Number of Ports (Fully Loaded)
----------------------------------	--

Power Module	Available PoE Power	Maximum Number of Ports (Fully Loaded)
1000 W AC PoE (220 V)	846 W	802.3af (15.4 W per port): 48802.3at (30 W per port): 28
1000 W AC PoE (110 V)	756 W	802.3af (15.4 W per port): 48802.3at (30 W per port): 25

Power supply configurations of CloudEngine S5735-L8P4S-A-V2 & S5735-L8P4X-QA-V2 & S5735-L8P2T4X-A-V2

Power Module	Available PoE Power	Maximum Number of Ports (Fully Loaded)
Built-in AC Power Module	125 W	802.3af (15.4 W per port): 8802.3at (30 W per port): 4

Power supply configurations of CloudEngine S5735-L24P4S-A-V2 & S5735-L24P4XE-A-V2

Power Module	Available PoE Power	Maximum Number of Ports (Fully Loaded)
Built-in AC Power Module	400 W	802.3af (15.4 W per port): 24802.3at (30 W per port): 13

Power supply of CloudEngine S5735-L48LP4S-A-V2 & S5735-L48LP4XE-A-V2

Power Module	Available PoE Power	Maximum Number of Ports (Fully Loaded)
Built-in AC Power Module	380 W	802.3af (15.4 W per port): 24802.3at (30 W per port): 12

Product Features and Highlights

Flexible Ethernet Networking

- In addition to supporting traditional Spanning Tree Protocol (STP), Rapid Spanning Tree Protocol (RSTP), and Multiple Spanning Tree Protocol (MSTP), CloudEngine S5735-L-V2 is also designed with the industry's latest Ethernet Ring Protection Switching (ERPS) technology. ERPS is defined in ITU-T G.8032, and it implements millisecond-level protection switching based on traditional Ethernet MAC and bridging functions.
- CloudEngine S5735-L-V2 supports Smart Link, which implements backup of uplinks. One CloudEngine S5735-L-V2 switch can connect to multiple aggregation switches through multiple links, significantly improving reliability of access devices.

Diversified Security Control

- CloudEngine S5735-L-V2 supports 802.1X authentication, MAC address authentication, and hybrid authentication on a per port basis, and implements dynamic policy delivery (VLAN, QoS, and ACL) to users.
- CloudEngine S5735-L-V2 provides a series of mechanisms to defend against DoS attacks and user-targeted attacks. DoS attacks are targeted at switches and include SYN flood, Land, Smurf, and ICMP flood attacks. User-targeted attacks include bogus DHCP server attacks, IP/MAC address spoofing, DHCP request flood, and changing of the DHCP CHADDR value.
- CloudEngine S5735-L-V2 sets up and maintains a DHCP snooping binding table, and discards the packets that do not
 match the table entries. The DHCP snooping trusted port feature ensures that users connect only to the authorized DHCP
 server.
- CloudEngine S5735-L-V2supports strict ARP learning. This feature prevents ARP spoofing attackers from exhausting ARP entries so that users can connect to the Internet normally.

Easy Operation and Maintenance

- CloudEngine S5735-L-V2 supports Huawei Easy Operation, a solution that provides zero-touch deployment, replacement of faulty devices without additional configuration, USB-based deployment*, batch device configuration, and batch remote upgrade. The Easy Operation solution facilitates device deployment, upgrade, service provisioning, and other management and maintenance operations, and also greatly reduces O&M costs. CloudEngine S5735-L-V2 can be managed and maintained using Simple Network Management Protocol (SNMP) V1, V2, and V3, Command Line Interface (CLI), web-based network management system, or Secure Shell (SSH) V2.0. Additionally, it supports remote network monitoring (RMON), multiple log hosts, port traffic statistics collection, and network quality analysis, paving the way for network optimization and reconstruction.
- CloudEngine S5735-L-V2 supports MUX VLAN, which involves a principal VLAN and multiple subordinate VLANs. Subordinate VLANs are classified into group VLANs and separate VLANs. Ports in the principal VLAN can communicate with ports in subordinate VLANs. Ports in a subordinate group VLAN can communicate with each other, whereas ports in a subordinate separate VLAN cannot communicate with each other. CloudEngine S5735-L-V2 also supports VLAN-Based Spanning Tree (VBST) protocol.

Note:Only those switches with USB ports can USB-based deployment.

iStack

- CloudEngine S5735-L-V2 supports intelligent stack (iStack). This technology combines multiple switches into a logical switch. Member switches in a stack implement redundancy backup to improve device reliability and use inter-device link aggregation to improve link reliability.
- iStack provides high network scalability. You can increase ports, bandwidth, and processing capacity of a stack by simply adding member switches to the stack.
- iStack also simplifies device configuration and management. After a stack is set up, multiple physical switches are virtualized into one logical device. You can log in to any member switch in the stack to manage all the member switches in the stack. CloudEngine S5735-L-V2 support stacking through electrical ports.
- Some CloudEngine S5735-L-V2 supports two 12GE dedicated stack ports, which release uplink ports and do not need to be configured.

PoE Function

- **Perpetual PoE**: When a PoE switch is abnormal Power-off or the software version is upgraded, the power supply to PDs is not interrupted. This capability ensures that PDs are not powered off during the switch reboot.
- Fast PoE: PoE switches can supply power to PDs within seconds after they are powered on. This is different from common switches that generally take 1 to 3 minutes to start to supply power to PDs. When a PoE switch reboots due to a power failure, the PoE switch continues to supply power to the PDs immediately after being powered on without waiting until it finishes reboot. This greatly shortens the power failure time of PDs.

Intelligent O&M

• CloudEngine S5735-L-V2 provides telemetry technology to collect device data in real time and send the data to Huawei campus network analyzer CampusInsight. The CampusInsight analyzes network data based on the intelligent fault identification algorithm, accurately displays the real-time network status, effectively demarcates and locates faults in a timely manner, and identifies network problems that affect user experience, accurately guaranteeing user experience.

Intelligent Upgrade

- CloudEngine S5735-L-V2 supports the intelligent upgrade feature. Specifically, CloudEngine S5735-L-V2 obtains the version upgrade path and downloads the newest version for upgrade from the Huawei Online Upgrade Platform (HOUP). The entire upgrade process is highly automated and achieves one-click upgrade. In addition, preloading the version is supported, which greatly shortens the upgrade time and service interruption time.
- The intelligent upgrade feature greatly simplifies device upgrade operations and makes it possible for the customer to upgrade the version independently. This greatly reduces the customer's maintenance costs. In addition, the upgrade policies on the HOUP platform standardize the upgrade operations, which greatly reduces the risk of upgrade failures.

Cloud Management

• The Huawei cloud management platform allows users to configure, monitor, and inspect switches on the cloud, reducing on-site deployment and O&M manpower costs and decreasing network OPEX. Huawei switches support both cloud management and on-premise management modes. These two management modes can be flexibly switched as required to achieve smooth evolution while maximizing return on investment (ROI).

OPS

• CloudEngine S5735-L-V2 supports Open Programmability System (OPS), an open programmable system based on the Python language. IT administrators can program the O&M functions of a CloudEngine S5735-L-V2 switch through Python scripts to quickly innovate functions and implement intelligent O&M.

Licensing

CloudEngine S5735-L-V2 supports both the traditional feature-based licensing mode and the latest Huawei IDN One Software (N1 mode for short) licensing mode. The N1 mode is ideal for deploying Huawei CloudCampus Solution in the on-premises scenario, as it greatly enhances the customer experiences in purchasing and upgrading software services with simplicity.

Software Package Features in N1 Mode

Switch Functions	N1 Basic Software	N1 Foundation Software Package	N1 Advanced Software Package
Basic network functions:	\checkmark	V	V
Layer 2 functions, IPv4, IPv6 and others			
Note: For details, see the Service Features			
Basic network automation based on the iMaster NCE-Campus:	×	V	√
Basic automation: Plug-and-play			
Basic monitoring: Application visualization			
NE management: Image and topology management and discovery			
User access authentication			
Advanced network automation and intelligent O&M: CampusInsight basic functions	×	×	V

Product Specifications

Functions and Features

Item	Description
MAC address	MAC address learning and aging
table	32K MAC entries (MAX)
	Static, dynamic, and blackhole MAC address entries
	Packet filtering based on source MAC addresses
	Interface-based MAC learning limiting
VLAN features	4094 VLANs
	Voice VLAN
	MUX VLAN
	VLAN assignment based on MAC addresses, protocols, IP subnets, policies, and interfaces
	VLAN Stacking

Item	Description
Ethernet loop	Smart Link tree topology and Smart Link multi-instance, providing millisecond-level protection switchover
protection	ERPS (G.8032)
	STP (IEEE 802.1d), RSTP (IEEE 802.1w), and MSTP (IEEE 802.1s)
	BPDU protection, root protection, and loop protection
	BPDU tunnel
Multicast	PIM DM, PIM SM, PIM SSM
	IGMPv1/v2/v3 and IGMPv1/v2/v3 snooping
	Multicast load balancing among member ports of a trunk
	Interface-based multicast traffic statistics
IP routing	Static route, RIP, RIPng, OSPF, OSPFv3
	Up to 4096 FIBv4 entries (MAX)
	Up to 1024 FIBv6 entries (MAX)
IPv6 features	Up to 1024 ND entries (MAX)
	Path MTU (PMTU)
	IPv6 ping, IPv6 tracert, and IPv6 Telnet
Reliability	LACP
	VRRP
	BFD
QoS/ACL	Rate limiting on packets sent and received by an interface
	Packet redirection
	Interface-based traffic policing and two-rate and three-color CAR
	Eight queues on each interface
	DRR, SP, and DRR+SP queue scheduling algorithms
	Re-marking of the 802.1p priority and DSCP priority
	Packet filtering at Layer 2 to Layer 4, filtering out invalid frames based on the source MAC address, destination MAC address, source IP address, destination IP address, TCP/UDP port number, protocol type, and VLAN ID
	Rate limiting in each queue and traffic shaping on interfaces
Security	Hierarchical user management and password protection
	DoS attack defense, ARP attack defense, and ICMP attack defense
	Binding of the IP address, MAC address, interface number, and VLAN ID
	Port isolation, port security, and sticky MAC
	Blackhole MAC address entries
	Limit on the number of learned MAC addresses
	IEEE 802.1x authentication and limit on the number of users on an interface

Item	Description
	AAA authentication, RADIUS authentication, HWTACACS authentication, and NAC
	SSH V2.0
	Hypertext Transfer Protocol Secure (HTTPS)
	CPU defense
	Blacklist and whitelist
	DHCP client, DHCP relay, DHCP server, DHCP snooping
	DHCPv6 client, DHCPv6 relay
Management and	iStack
maintenance	Cloud management based on Netconf/Yang
	Virtual Cable Test (VCT)
	Remote configuration and maintenance using Telnet
	SNMPv1/v2/v3
	RMON
	eSight and web-based NMS
	HTTPS
	LLDP/LLDP-MED
	System logs and multi-level alarms
	802.3az EEE
	IFIT
	Port Mirroring
Interoperability	Supports VBST (Compatible with PVST/PVST+/RPVST)

Hardware Specifications

Hardware specifications of CloudEngine S5735-L8T4S-A-V2/L8P4S-A-V2/L8T4X-QA-V2/L8P4X-QA-V2 models

Item		CloudEngine S5735-L8T4S-A- V2	CloudEngine S5735-L8P4S- A-V2	CloudEngine S5735-L8T4X- QA-V2	CloudEngine S5735-L8P4X- QA-V2
Physical specifications	Dimensions (H x W x D)	43.6 mm x 250 mm x 180 mm	43.6 mm x 320 mm x 210 mm	43.6 mm x 250 mm x 180 mm	43.6 mm x 320 mm x 210 mm
	Chassis height	1 U	1 U	1 U	1 U
	Chassis weight (including packaging)	2.22 kg	3.05 kg	3.69 kg	5.41 kg
Fixed port	GE port	8	8(PoE+)	8	8(PoE+)
	GE SFP pot	4	4	NA	NA
	10GE port	NA	NA	4	4
Management	Console port (RJ45)	Supported	Supported	Supported	Supported

Item		CloudEngine S5735-L8T4S-A- V2	CloudEngine S5735-L8P4S- A-V2	CloudEngine S5735-L8T4X- QA-V2	CloudEngine S5735-L8P4X- QA-V2
port	USB Port	NA	NA	NA	NA
CPU	Frequency	1.1 GHz	1.1 GHz	1.1 GHz	1.1 GHz
	Core	2	2	2	2
Storage	Memory (RAM)	2 GB	2 GB	2 GB	2 GB
	Flash memory	1 GB in total. To view the available flash memory size, run the display	1 GB in total. To view the available flash memory size, run the display	1 GB in total. To view the available flash memory size, run the display	1 GB in total. To view the available flash memory size, run the display
Power supply	Power supply type	Built-in AC	Built-in AC	Built-in AC	Built-in AC
system	Rated voltage range	100 V AC to 240 V AC, 50/60 Hz	100 V AC to 240 V AC, 50/60 Hz	100 V AC to 240 V AC, 50/60 Hz	100 V AC to 240 V AC, 50/60 Hz
	Maximum voltage range	 AC input: 90 V AC to 290 V AC, 45 Hz to 65 Hz 	 AC input: 90 V AC to 290 V AC, 45 Hz to 65 Hz 	 AC input: 90 V AC to 290 V AC, 45 Hz to 65 Hz 	 AC input: 90 V AC to 290 V AC, 45 Hz to 65 Hz
	Maximum input current	0.8 A	3 A	0.8 A	3 A
	Maximum power consumption of the device	24.02 W	 27.59 W (without PD) 173.15 W (with PD, PD power consumption of 125 W) 	16.92 W	 22.2 W (without PD) 152.2 W (with PD, PD power consumption of 125 W)
	Typical power consumption	18.45 W	22.42 W	16.15 W	21.1 W
	Power consumption in the case of 100% traffic load ¹	18.71 W	22.49 W	16.49 W	21.2 W
Heat dissipation system	Heat dissipation mode	Air-cooled heat dissipation and intelligent speed adjustment	Air-cooled heat dissipation and intelligent speed adjustment	Natural heat dissipation	Natural heat dissipation
	Number of fan modules	1	1	0	0
	Airflow	Air intake from left and front, air exhaustion from right	NA	Air intake from left and front, air exhaustion from right	NA
	Maximum heat dissipation of the device (BTU/hour)	81.96	Without PDs: 94.14With PDs: 590.81	57.73	Without PDs: 79.16With PDs: 519.32
Environment parameters	Long-term operating temperature	• 0-1800 m altitude: -5°C	0-1800 m altitude: -5°C	0-1800 m altitude: -5°C	0-1800 m altitude: -5°C

Item		CloudEngine S5735-L8T4S-A- V2	CloudEngine S5735-L8P4S- A-V2	CloudEngine S5735-L8T4X- QA-V2	CloudEngine S5735-L8P4X- QA-V2
		to +50°C • 1800-5000 m altitude: The operating temperature reduces by 1°C every time the altitude increases by 220 m.	to +50°C • 1800-5000 m altitude: The operating temperature reduces by 1°C every time the altitude increases by 220 m.	to +50°C 1800-5000 m altitude: The operating temperature reduces by 1°C every time the altitude increases by 220 m.	to +50°C 1800-5000 m altitude: The operating temperature reduces by 1°C every time the altitude increases by 220 m.
	Short-term operating temperature ³	NA	NA	NA	NA
	Storage temperature	-40°C to +70°C	-40°C to +70°C	-40°C to +70°C	-40°C to +70°C
	Relative humidity	5%-95%(non- condensing)	5%-95%(non- condensing)	5%-95%(non- condensing)	5%-95%(non- condensing)
	Operating altitude	5000 m	5000 m	5000 m	5000 m
	Noise under normal temperature (sound power)	44.5 dB(A)	47 dB(A)	fanless, noise- free, <30dB (A)	fanless, noise- free, <30dB (A)
	Noise under high temperature (sound power)	53 dB(A)	57.3 dB(A)	fanless, noise- free, <30dB (A)	fanless, noise- free, <30dB (A)
	Noise under normal temperature (sound pressure)	32.5 dB(A)	35 dB(A)	fanless, noise- free, <20dB (A)	fanless, noise- free, <20dB (A)
	Surge protection specification (RJ45 service port)	±7 kV in common mode	±7 kV in common mode	±7 kV in common mode	±7 kV in common mode
	Surge protection specification (power port)	 Differential mode: ± 6 kV Common mode: ± 6 kV 	 Differential mode: ± 6 kV Common mode: ± 6 kV 	 Differential mode: ± 6 kV Common mode: ± 6 kV 	 Differential mode: ± 6 kV Common mode: ± 6 kV
Reliability	MTBF (year) ²	75.32	69.71	76.15	70.41
	MTTR (hour)	2	2	2	2
	Availability	> 0.99999	> 0.99999	> 0.99999	> 0.99999
Certification		 EMC certification Safety certification Manufacturing certification 	 EMC certification Safety certification Manufacturing certification 	 EMC certification Safety certification Manufacturing certification 	 EMC certification Safety certification Manufacturing certification

Item		CloudEngine S5735-L10T4X-A- V2 CloudEngine S5735-L10T4X- TA-V2	CloudEngine S5735- L8P2T4X-A-V2 CloudEngine S5735- L8P2T4X-TA-V2	CloudEngine S5735-L16T4S-A- V2	CloudEngine S5735-L16T4X- QA-V2
Physical specification	Dimensions (H x W x D)	43.6 mm x 250 mm x 180 mm	43.6 mm x 320 mm x 210 mm	43.6 mm x 442 mm x 220 mm	43.6 mm x 442 mm x 220 mm
S	Chassis height	1 U	1 U	1 U	1 U
	Chassis weight (including packaging)	3.68kg	5.4kg	5.59kg	5.81kg
Fixed port	GE port	10	10	16	16
	GE SFP pot	NA	NA	4	NA
	10GE port	4	4	NA	4
Managemen t port	Console port (RJ45)	Supported	Supported	Supported	Supported
	USB Port	NA	NA	NA	NA
CPU	Frequency	1.1 GHz	1.1 GHz	1.1 GHz	1.1 GHz
	Core	2	2	2	2
Storage	Memory (RAM)	2 GB	2 GB	2 GB	2 GB
	Flash memory	1 GB in total. To view the available flash memory size, run the display	1 GB in total. To view the available flash memory size, run the display	1 GB in total. To view the available flash memory size, run the display	1 GB in total. To view the available flash memory size, run the display
Power	Power supply type	Built-in AC	Built-in AC	Built-in AC	Built-in AC
supply system	Rated voltage range	100 V AC to 240 V AC, 50/60 Hz	100 V AC to 240 V AC, 50/60 Hz	100 V AC to 240 V AC, 50/60 Hz	100 V AC to 240 V AC, 50/60 Hz
	Maximum voltage range	AC input: 90 V AC to 290 V AC, 45 Hz to 65 Hz	 AC input: 90 V AC to 290 V AC, 45 Hz to 65 Hz 	AC input: 90 V AC to 290 V AC, 45 Hz to 65 Hz	 AC input: 90 V AC to 290 V AC, 45 Hz to 65 Hz
	Maximum input current	0.8A	ЗА	0.8A	0.8A
	Maximum power consumption of the device	21.05W	 25.2 W (without PD) 154.2 W (with PD, PD power consumption of 125 W) 	30.4W	26.4W
	Typical power consumption	19.14 W	23.2 W	20.4 W	21.4 W

Item		CloudEngine S5735-L10T4X-A- V2 CloudEngine S5735-L10T4X- TA-V2	CloudEngine S5735- L8P2T4X-A-V2 CloudEngine S5735- L8P2T4X-TA-V2	CloudEngine S5735-L16T4S-A- V2	CloudEngine S5735-L16T4X- QA-V2
	Power consumption in the case of 100% traffic load ¹	19.35 W	24.2 W	21.4 W	22.4 W
Heat dissipation system	Heat dissipation mode	Air-cooled heat dissipation and intelligent speed adjustment	Air-cooled heat dissipation and intelligent speed adjustment	Air-cooled heat dissipation and intelligent speed adjustment	Natural heat dissipation
	Number of fan modules	1	1	1	0
	Airflow	Air intake from left and front, air exhaustion from right	Air intake from left and front, air exhaustion from right	Air intake from left and front, air exhaustion from right	NA
	Maximum heat dissipation of the device (BTU/hour)	71.82	Without PDs: 85.98With PDs: 523.15	103.73	90.08
Environment parameters	Long-term operating temperature	0-1800 m altitude: -5°C to +50°C 1800-5000 m altitude: The operating temperature reduces by 1°C every time the altitude increases by 220 m.	0-1800 m altitude: -5°C to +50°C 1800-5000 m altitude: The operating temperature reduces by 1°C every time the altitude increases by 220 m.	O-1800 m altitude: -5°C to +50°C 1800-5000 m altitude: The operating temperature reduces by 1°C every time the altitude increases by 220 m.	0-1800 m altitude: -5°C to +50°C 1800-5000 m altitude: The operating temperature reduces by 1°C every time the altitude increases by 220 m.
	Short-term operating temperature ³	NA	NA	NA	NA
	Storage temperature	-40°C to +70°C	-40°C to +70°C	-40°C to +70°C	-40°C to +70°C
	Relative humidity	5%-95%(non- condensing)	5%-95%(non- condensing)	5%-95%(non- condensing)	5%-95%(non- condensing)
	Operating altitude	5000 m	5000 m	5000 m	5000 m
	Noise under normal temperature (sound power)	44.5 dB(A)	47 dB(A)	47 dB(A)	fanless, noise- free, <30dB (A)
	Noise under high temperature	53 dB(A)	57.3 dB(A)	51 dB(A)	fanless, noise- free,

Item		CloudEngine S5735-L10T4X-A- V2 CloudEngine S5735-L10T4X- TA-V2	CloudEngine S5735- L8P2T4X-A-V2 CloudEngine S5735- L8P2T4X-TA-V2	CloudEngine S5735-L16T4S-A- V2	CloudEngine S5735-L16T4X- QA-V2
	(sound power)				<30dB (A)
	Noise under normal temperature (sound pressure)	32.5 dB(A)	35 dB(A)	35 dB(A)	fanless, noise- free, <20dB (A)
	Surge protection specification (RJ45 service port)	±7 kV in common mode	±7 kV in common mode	±7 kV in common mode	±7 kV in common mode
	Surge protection specification (power port)	 Differential mode: ± 6 kV Common mode: ± 6 kV 	 Differential mode: ± 6 kV Common mode: ± 6 kV 	 Differential mode: ± 6 kV Common mode: ± 6 kV 	 Differential mode: ± 6 kV Common mode: ± 6 kV
Reliability	MTBF (year) ²	73.83/72.49	68.4/67.25	72.43	73.24
	MTTR (hour)	2	2	2	2
	Availability	> 0.99999	> 0.99999	> 0.99999	> 0.99999
Certification		 EMC certification Safety certification Manufacturing certification 	 EMC certification Safety certification Manufacturing certification 	 EMC certification Safety certification Manufacturing certification 	 EMC certification Safety certification Manufacturing certification

Hardware specifications of CloudEngine S5735-L24T4S-A-V2/-L24P4S-A-V2/-L24T4X-QA-V2/-L24T4XE-A-V2 models

Item		CloudEngine S5735-L24T4S- A-V2	CloudEngine S5735-L24P4S- A-V2	CloudEngine S5735-L24T4X- QA-V2	CloudEngine S5735-L24T4XE- A-V2
Physical specification	Dimensions (H x W x D)	43.6 mm x 442 mm x 220 mm	43.6 mm x 442 mm x 220 mm	43.6 mm x 442 mm x 220 mm	43.6 mm x 442 mm x 220 mm
S	Chassis height	1U	1 U	1 U	1 U
	Chassis weight (including packaging)	5.87 kg	6.76 kg	6.03 kg	5.85 kg
Fixed port	GE port	24	24(PoE+)	24	24
	GE SFP pot	4	4	NA	NA
	10GE port	NA	NA	4	4
	Dedicated 12GE stack port	NA	NA	NA	2
Manageme	Console port	Supported	Supported	Supported	Supported

Item		CloudEngine S5735-L24T4S- A-V2	CloudEngine S5735-L24P4S- A-V2	CloudEngine S5735-L24T4X- QA-V2	CloudEngine S5735-L24T4XE- A-V2
nt port	(RJ45)				
	USB Port	NA	NA	NA	USB 2.0
CPU	Frequency	1.1 GHz	1.1 GHz	1.1 GHz	1.1 GHz
	Core	2	2	2	2
Storage	Memory (RAM)	2 GB	2 GB	2 GB	2 GB
	Flash memory	1 GB in total. To view the available flash memory size, run the display	1 GB in total. To view the available flash memory size, run the display	1 GB in total. To view the available flash memory size, run the display	1 GB in total. To view the available flash memory size, run the display
Power	Power supply type	Built-in AC	Built-in AC	Built-in AC	Built-in AC
supply system	Rated voltage range	100 V AC to 240 V AC, 50/60 Hz	AC input: 100 V AC to 240 V AC, 50/60 Hz	100 V AC to 240 V AC, 50/60 Hz	100 V AC to 240 V AC, 50/60 Hz
	Maximum voltage range	 AC input: 90 V AC to 290 V AC, 45 Hz to 65 Hz 	 AC input: 90 V AC to 290 V AC, 45 Hz to 65 Hz 	 AC input: 90 V AC to 290 V AC, 45 Hz to 65 Hz 	AC input: 90 V AC to 264 V AC, 47 Hz to 63 Hz
	Maximum input current	0.8A	6A	0.8A	0.8A
	Maximum power consumption of the device	33.4W	 43.6W (without PD) 488.6W(with PD,PD Power consumption of :400W) 	38.4W	35.4W
	Typical power consumption	26.6 W	36.6 W	29.6 W	28.6 W
	Power consumption in the case of 100% traffic load ¹	27.6 W	36.6 W	30.6 W	29.6 W
Heat dissipation system	Heat dissipation mode	Air-cooled heat dissipation and intelligent speed adjustment	Air-cooled heat dissipation and intelligent speed adjustment	Natural heat dissipation	Air-cooled heat dissipation and intelligent speed adjustment
	Number of fan modules	1	2	0	1
	Airflow	Air intake from left and front, air exhaustion from right	Air intake from left and front, air exhaustion from right	NA	Air intake from left and front, air exhaustion from right
	Maximum heat dissipation of the device (BTU/hour)	113.96	Without PDs: 148.77With PDs: 1667.15	131.02	120.79

Item		CloudEngine S5735-L24T4S- A-V2	CloudEngine S5735-L24P4S- A-V2	CloudEngine S5735-L24T4X- QA-V2	CloudEngine S5735-L24T4XE- A-V2
Environmen t parameters	Long-term operating temperature	O-1800 m altitude: -5°C to +50°C 1800-5000 m altitude: The operating temperature reduces by 1°C every time the altitude increases by 220 m.	O-1800 m altitude: -5°C to +50°C 1800-5000 m altitude: The operating temperature reduces by 1°C every time the altitude increases by 220 m.	O-1800 m altitude: -5°C to +50°C 1800-5000 m altitude: The operating temperature reduces by 1°C every time the altitude increases by 220 m.	O-1800 m altitude: -5°C to +50°C 1800-5000 m altitude: The operating temperature reduces by 1°C every time the altitude increases by 220 m.
	Short-term operating temperature ³	NA	NA	NA	NA
	Storage temperature	-40°C to +70°C	-40°C to +70°C	-40°C to +70°C	-40°C to +70°C
	Relative humidity	5%-95%(non- condensing)	5%-95%(non- condensing)	5%-95%(non- condensing)	5%-95%(non- condensing)
	Operating altitude	5000 m	5000 m	5000 m	5000 m
	Noise under normal temperature (sound power)	47 dB(A)	49.3 dB(A)	fanless, noise-free, <30dB (A)	47 dB(A)
	Noise under high temperature (sound power)	51 dB(A)	63 dB(A)	fanless, noise-free, <30dB (A)	51 dB(A)
	Noise under normal temperature (sound pressure)	35 dB(A)	37.3 dB(A)	fanless, noise-free, <20dB (A)	35 dB(A)
	Surge protection specification (RJ45 service port)	±7 kV in common mode			
	Surge protection specification (power port)	 Differential mode: ± 6 kV Common mode: ± 6 kV 	 Differential mode: ± 6 kV Common mode: ± 6 kV 	 Differential mode: ± 6 kV Common mode: ± 6 kV 	 Differential mode: ± 6 kV Common mode: ± 6 kV
Reliability	MTBF (year) ²	70.75	60.18	71.51	68.7
	MTTR (hour)	2	2	2	2
	Availability	> 0.99999	> 0.99999	> 0.99999	> 0.99999
Certification		EMC certification	EMC certification	EMC certification	EMC certification
		 Safety certification 	 Safety certification 	 Safety certification 	Safety certification
		Manufacturing	Manufacturing	Manufacturing	Manufacturing

Item	CloudEngine	CloudEngine	CloudEngine	CloudEngine
	S5735-L24T4S-	S5735-L24P4S-	S5735-L24T4X-	S5735-L24T4XE-
	A-V2	A-V2	QA-V2	A-V2
	certification	certification	certification	certification

Hardware specifications of CloudEngine S5735-L24T4XE-D-V2/-L24P4XE-A-V2/-L24P4XE-TA-V2/-L48T4S-A-V2/-L48LP4S-A-V2 models

Item		CloudEngine S5735-L24T4XE- D-V2	CloudEngine S5735-L24P4XE- A-V2 CloudEngine S5735-L24P4XE- TA-V2	CloudEngine S5735-L48T4S- A-V2	CloudEngine S5735-L48LP4S- A-V2
Physical specificatio	Dimensions (H x W x D)	43.6 mm x 442 mm x 220 mm	43.6 mm x 442 mm x 220 mm	43.6 mm x 442 mm x 220 mm	43.6 mm x 442 mm x 220 mm
ns	Chassis height	1 U	1 U	1 U	1 U
	Chassis weight (including packaging)	5.74 kg	6.81 kg	6.39 kg	7.57 kg
Fixed port	GE Base-T port	24	24(PoE+)	48	48(PoE+)
	GE SFP port	NA	NA	4	4
	10GE port	4	4	NA	NA
	Dedicated 12GE stack port	2	2	NA	NA
Manageme nt port	Console port (RJ45)	Supported	Supported	Supported	Supported
	USB port	USB 2.0	USB 2.0	NA	NA
CPU	Frequency	1.1 GHz	1.1 GHz	1.1 GHz	1.1 GHz
	Core	2	2	2	2
Storage	Memory (RAM)	2 GB	2 GB	2 GB	2 GB
	Flash memory	1 GB in total. To view the available flash memory size, run the display	1 GB in total. To view the available flash memory size, run the display	1 GB in total. To view the available flash memory size, run the display	1 GB in total. To view the available flash memory size, run the display
Power	Power supply type	Built-in DC power	Built-in AC power	Built-in AC power	Built-in AC power
supply system	Rated voltage range	-48V DC∼-60V DC	100 V AC to 240 V AC, 50/60 Hz	100 V AC to 240 V AC, 50/60 Hz	100 V AC to 240 V AC, 50/60 Hz
	Maximum voltage range	-38.4V DC∼-72V DC	 AC input: 90 V AC to 290 V AC, 45 Hz to 65 Hz 	 AC input: 90 V AC to 290 V AC, 45 Hz to 65 Hz 	 AC input: 90 V AC to 290 V AC, 45 Hz to 65 Hz
	Maximum input current	6 A	6 A	1.6 A	6 A
	Maximum power	35.4W	• 54.6W (without	43W	• 52.48W (without

Item		CloudEngine S5735-L24T4XE- D-V2	CloudEngine S5735-L24P4XE- A-V2 CloudEngine S5735-L24P4XE- TA-V2	CloudEngine S5735-L48T4S- A-V2	CloudEngine S5735-L48LP4S- A-V2
	consumption of the device		PD) 493.6W(with PD,PD Power consumption of :400W)		PD) • 474.7W(with PD,PD Power consumption of :380W)
	Typical power consumption	30.6 W	39.6 W	36 W	44 W
	Power consumption in the case of 100% traffic load ¹	31.6 W	40.6 W	37 W	46 W
Heat dissipation system	Heat dissipation mode	Air-cooled heat dissipation and intelligent speed adjustment	Air-cooled heat dissipation and intelligent speed adjustment	Air-cooled heat dissipation and intelligent speed adjustment	Air-cooled heat dissipation and intelligent speed adjustment
	Number of fan modules	1	2	1	2
	Airflow	Air intake from left and front, air exhaustion from right			
	Maximum heat dissipation of the device (BTU/hour)	120.79	without PD :186.3 with PD: 1684.21	146.72	without PD :179.07 with PD: 1619.72
Environmen t parameters	Long-term operating temperature	O-1800 m altitude: -5°C to +45°C 1800-5000 m altitude: The operating temperature reduces by 1°C every time the altitude increases by 220 m.	O-1800 m altitude: -5°C to +50°C 1800-5000 m altitude: The operating temperature reduces by 1°C every time the altitude increases by 220 m.	O-1800 m altitude: -5°C to +45°C 1800-5000 m altitude: The operating temperature reduces by 1°C every time the altitude increases by 220 m.	O-1800 m altitude: -5°C to +50°C 1800-5000 m altitude: The operating temperature reduces by 1°C every time the altitude increases by 220 m.
	Short-term operating temperature ³	NA	NA	NA	NA
	Storage temperature	-40°C to +70°C	-40°C to +70°C	-40°C to +70°C	-40°C to +70°C
	Relative humidity	5%-95%(non- condensing)	5%-95%(non- condensing)	5%-95%(non- condensing)	5%-95%(non- condensing)
	Operating altitude	5000 m	5000 m	5000 m	5000 m
	Noise under normal temperature (sound	47 dB(A)	49.3 dB(A)	46.6 dB(A)	49.3 dB(A)

Item		CloudEngine S5735-L24T4XE- D-V2	CloudEngine S5735-L24P4XE- A-V2 CloudEngine S5735-L24P4XE- TA-V2	CloudEngine S5735-L48T4S- A-V2	CloudEngine S5735-L48LP4S- A-V2
	power)				
	Noise under high temperature (sound power)	51 dB(A)	63 dB(A)	54.3 dB(A)	63 dB(A)
	Noise under normal temperature (sound pressure)	35 dB(A)	37.3 dB(A)	34.6 dB(A)	37.3 dB(A)
	Surge protection specification (RJ45 service port)	±7 kV in common mode	±7 kV in common mode	±7 kV in common mode	±4 kV in common mode
	Surge protection specification (power port)	 Differential mode: ± 2 kV Common mode: ±4 kV 	 Differential mode: ± 6 kV Common mode: ± 6 kV 	 Differential mode: ± 6 kV Common mode: ±6 kV 	 Differential mode: ± 6 kV Common mode: ±6 kV
Reliability	MTBF (year) ²	68.7	59.13/58.27	40.61	48.14
	MTTR (hour)	2	2	2	2
	Availability	> 0.99999	> 0.99999	> 0.99999	> 0.99999
Certification		 EMC certification Safety certification Manufacturing certification 	 EMC certification Safety certification Manufacturing certification 	 EMC certification Safety certification Manufacturing certification 	 EMC certification Safety certification Manufacturing certification

Hardware specifications of CloudEngine S5735-L48T4XE-A-V2/-L48T4XE-TA-V2/S5735-L48T4XE-D-V2/-L48P4XE-A-V2/-L48P4XE

Item		CloudEngine S5735-L48T4XE- A-V2 CloudEngine S5735-L48T4XE- TA-V2	CloudEngine S5735-L48T4XE- D-V2	CloudEngine S5735-L48P4XE- A-V2	CloudEngine S5735- L48LP4XE-A-V2
Physical specificatio	Dimensions (H x W x D)	43.6 mm x 442 mm x 220 mm	43.6 mm x 442 mm x 220 mm	43.6 mm x 442 mm x 420 mm	43.6 mm x 442 mm x 220 mm
ns	Chassis height	1 U	1 U	1 U	1 U
	Chassis weight (including packaging)	6.44 kg	6.44 kg	13.73 kg	7.57 kg
Fixed port	GE Base-T port	48	48	48(PoE+)	48(PoE+)
	GE SFP port	NA	NA	NA	NA

Item		CloudEngine S5735-L48T4XE- A-V2 CloudEngine S5735-L48T4XE- TA-V2	CloudEngine S5735-L48T4XE- D-V2	CloudEngine S5735-L48P4XE- A-V2	CloudEngine S5735- L48LP4XE-A-V2
	10GE port	4	4	4	4
	Dedicated 12GE stack port	2	2	2	2
Manageme nt port	Console port (RJ45)	Supported	Supported	Supported	Supported
	USB port	USB 2.0	USB 2.0	USB 2.0	USB 2.0
CPU	Frequency	1.1 GHz	1.1 GHz	1.1 GHz	1.1 GHz
	Core	2	2	2	2
Storage	Memory (RAM)	2 GB	2 GB	2 GB	2 GB
	Flash memory	1 GB in total. To view the available flash memory size, run the display	1 GB in total. To view the available flash memory size, run the display	1 GB in total. To view the available flash memory size, run the display	1 GB in total. To view the available flash memory size, run the display
Power	Power supply type	Built-in AC	Built-in DC	Built-in AC	Built-in AC power
supply system	Rated voltage range	100 V AC to 240 V AC, 50/60 Hz	-48V DC∼-60V DC	100 V AC to 240 V AC, 50/60 Hz	100 V AC to 240 V AC, 50/60 Hz
	Maximum voltage range	 AC input: 90 V AC to 290 V AC, 45 Hz to 65 Hz 	-38.4V DC∼-72V DC	 AC input: 90 V AC to 290 V AC, 45 Hz to 65 Hz 	 AC input: 90 V AC to 290 V AC, 45 Hz to 65 Hz
	Maximum input current	1.6 A	6 A	Depending on power module	6 A
	Maximum power consumption of the device	50 W	48 W	 84W (without PD) 1018W(with PD,PD Power consumption of :846W) 	 55.48W (without PD) 477.7W(with PD,PD Power consumption of :380W)
	Typical power consumption	39 W	40 W	53 W	46 W
	Power consumption in the case of 100% traffic load ¹	40 W	42 W	55 W	48 W
Heat dissipation system	Heat dissipation mode	Air-cooled heat dissipation and intelligent speed adjustment	Air-cooled heat dissipation and intelligent speed adjustment	Air-cooled heat dissipation and intelligent speed adjustment	Air-cooled heat dissipation and intelligent speed adjustment
	Number of fan modules	1	1	2	2
	Airflow	Air intake from left and air exhaust	Air intake from left and air exhaust	Air intake from left and air exhaust	Air intake from left and air exhaust

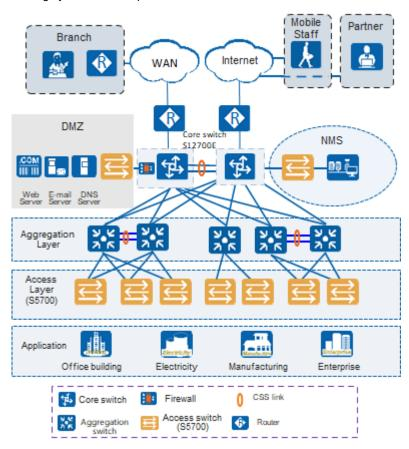
Item		CloudEngine S5735-L48T4XE- A-V2 CloudEngine S5735-L48T4XE- TA-V2	CloudEngine S5735-L48T4XE- D-V2	CloudEngine S5735-L48P4XE- A-V2	CloudEngine S5735- L48LP4XE-A-V2
		from right	from right	from right	from right
	Maximum heat dissipation of the device (BTU/hour)	170.61	163.78	without PD :286.62 with PD: 3473.52	without PD :189.3 with PD: 1629.96
Environmen t parameters	Long-term operating temperature	0-1800 m altitude: -5°C to +50°C 1800-5000 m altitude: The operating temperature reduces by 1°C every time the altitude increases by 220 m.	0-1800 m altitude: -5°C to +50°C 1800-5000 m altitude: The operating temperature reduces by 1°C every time the altitude increases by 220 m.	0-1800 m altitude: -5°C to +50°C 1800-5000 m altitude: The operating temperature reduces by 1°C every time the altitude increases by 220 m.	0-1800 m altitude: -5°C to +50°C 1800-5000 m altitude: The operating temperature reduces by 1°C every time the altitude increases by 220 m.
	Short-term operating temperature ³	NA	NA	NA	NA
	Storage temperature	-40°C to +70°C	-40°C to +70°C	-40°C to +70°C	-40°C to +70°C
	Relative humidity	5%-95%(non- condensing)	5%-95%(non- condensing)	5%-95%(non- condensing)	5%-95%(non- condensing)
	Operating altitude	5000 m	5000 m	5000 m	5000 m
	Noise under normal temperature (sound power)	46.6 dB(A)	46.6 dB(A)	49.3 dB(A)	49.3 dB(A)
	Noise under high temperature (sound power)	54.3 dB(A)	54.3 dB(A)	63 dB(A)	63 dB(A)
	Noise under normal temperature (sound pressure)	34.6 dB(A)	34.6 dB(A)	37.3 dB(A)	37.3 dB(A)
	Surge protection specification (RJ45 service port)	±7 kV in common mode	±7 kV in common mode	±6 kV in common mode	±6 kV in common mode
	Surge protection specification (power port)	 Differential mode: ± 6 kV Common mode: ±6 kV 	 Differential mode: ± 2 kV Common mode: ±4 kV 	 Differential mode: ± 6 kV Common mode: ±6 kV 	 Differential mode: ± 6 kV Common mode: ±6 kV
Reliability	MTBF (year) ²	40.01/39.62	61.67	46.89	47.31
	MTTR (hour)	2	2	2	2
	Availability	> 0.99999	> 0.99999	> 0.99999	> 0.99999

Item	CloudEngine S5735-L48T4XE- A-V2 CloudEngine S5735-L48T4XE- TA-V2	CloudEngine S5735-L48T4XE- D-V2	CloudEngine S5735-L48P4XE- A-V2	CloudEngine S5735- L48LP4XE-A-V2
Certification	 EMC certification Safety certification Manufacturing certification 	 EMC certification Safety certification Manufacturing certification 	 EMC certification Safety certification Manufacturing certification 	 EMC certification Safety certification Manufacturing certification

Networking and Applications

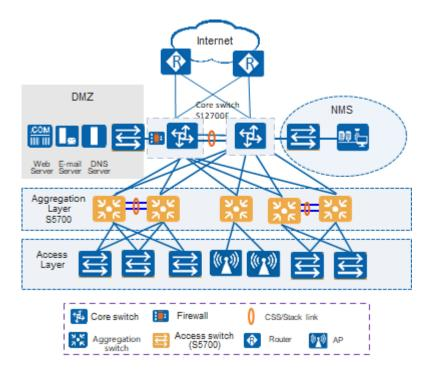
Large-Scale Enterprise Campus Network

CloudEngine S5735-L-V2 series switches can be deployed at the access layer of a campus network to build a high-performance and highly reliable enterprise network.



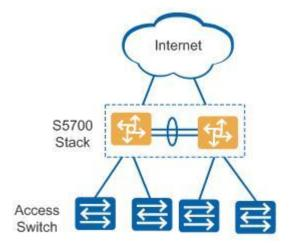
Small- or Medium-scale Enterprise Campus Network

CloudEngine S5735-L-V2 series switches can be deployed at the aggregation layer of a campus network to build a high-performance, multi-service, and highly reliable enterprise network.



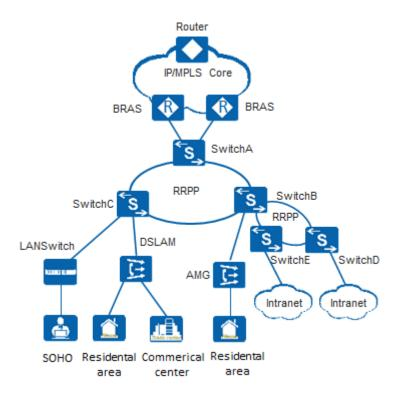
Small-scale Enterprise Campus Network

With powerful aggregation and routing capabilities of CloudEngine S5735-L-V2 series switches make them suitable for use as core switches in a small-scale enterprise network. Two or more S5735-L-V2 switches use iStack technology to ensure high reliability. They provide a variety of access control policies to achieve centralized management and simplify configuration.



Application on a MAN

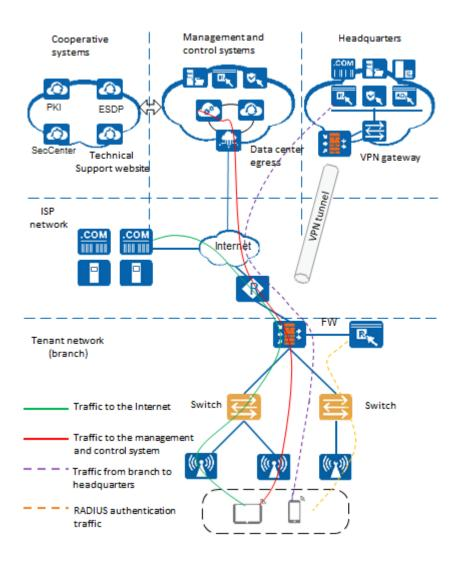
CloudEngine S5735-L-V2 series switches can be deployed at the access layer of a MAN(Metropolitan Area Network) to build a high-performance, multi-service, and highly reliable ISP MAN network.



Application in Public Cloud

CloudCampus Solution is a network solution suite based on Huawei public cloud. CloudEngine S5735-L-V2 series switches can be located at the access layer.

The switches are plug-and-play. They go online automatically after being powered on and connected with network cables, without the need for complex configurations, and use bidirectional certificate authentication to ensure management channel security. The switches provide the NETCONF and YANG interfaces, through which the management and control system delivers configurations to them. In addition, remote maintenance and fault diagnosis can be performed on the management and control system.



Safety and Regulatory Compliance

Safety and regulatory compliance of the CloudEngine S5735-L series

Certification Category	Description
Safety	 IEC 60950-1 EN 60950-1/A11/A12 UL 60950-1 CSA C22.2 No 60950-1 AS/NZS 60950.1 CNS 14336-1
Laser safety	 IEC60825-1 IEC60825-2 EN60825-1 EN60825-2
Electromagnetic Compatibility (EMC)	 CISPR22 Class A CISPR24 EN55022 Class A EN55024

Certification Category	Description
	 ETSI EN 300 386 Class A CFR 47 FCC Part 15 Class A ICES 003 Class A AS/NZS CISPR22 Class A VCCI Class A EN61000-3-2 EN61000-4-2 ITU-T K 20 ITU-T K 21 ITU-T K 44
Environment	CNS13438RoHSREACHWEEE

□ NOTE

- EMC: electromagnetic compatibility
- CISPR: International Special Committee on Radio Interference
- EN: European Standard
- ETSI: European Telecommunications Standards Institute
- CFR: Code of Federal Regulations
- FCC: Federal Communication Commission
- IEC: International Electrotechnical Commission
- AS/NZS: Australian/New Zealand Standard
- VCCI: Voluntary Control Council for Interference
- UL: Underwriters Laboratories
- CSA: Canadian Standards Association
- IEEE: Institute of Electrical and Electronics Engineers
- RoHS: restriction of the use of certain hazardous substances
- REACH: Registration Evaluation Authorization and Restriction of Chemicals
- WEEE: Waste Electrical and Electronic Equipment

MIB and Standards Compliance

Supported MIBs

Supported MIBs by the CloudEngine S5735-L series

Category	MIB
Public MIB	 BRIDGE-MIB DISMAN-NSLOOKUP-MIB DISMAN-PING-MIB DISMAN-TRACEROUTE-MIB ENTITY-MIB

Category	MIB
Category	EtherLike-MIB EtherLike-MIB IF-MIB IP-FORWARD-MIB IPv6-MIB LAG-MIB LLDP-EXT-DOT1-MIB LLDP-EXT-DOT3-MIB LLDP-MIB NOTIFICATION-LOG-MIB NQA-MIB P-BRIDGE-MIB Q-BRIDGE-MIB RFC1213-MIB RMON-MIB SAVI-MIB SNMP-FRAMEWORK-MIB SNMP-FRAMEWORK-MIB SNMP-NOTIFICATION-MIB SNMP-NOTIFICATION-MIB SNMP-NOTIFICATION-MIB SNMP-NOTIFICATION-MIB SNMP-TARGET-MIB SNMP-USER-BASED-SM-MIB SNMP-V2-MIB SNMP-V1EW-BASED-ACM-MIB
Huawei-proprietary MIB	 TCP-MIB UDP-MIB HUAWEI-AAA-MIB HUAWEI-ACL-MIB HUAWEI-ALARM-MIB HUAWEI-BASE-TRAP-MIB HUAWEI-BRAS-RADIUS-MIB HUAWEI-BRAS-SRVCFG-EAP-MIB HUAWEI-BRAS-SRVCFG-STATICUSER-MIB HUAWEI-CBQOS-MIB HUAWEI-COPP-COMPLIANCE-MIB HUAWEI-CONFIG-MAN-MIB HUAWEI-CPU-MIB HUAWEI-DAD-TRAP-MIB HUAWEI-DATASYNC-MIB HUAWEI-DHCPR-MIB HUAWEI-DHCPS-MIB HUAWEI-DHCPS-MIB HUAWEI-DHCPS-MIB HUAWEI-DHCPS-MIB HUAWEI-DHCP-SNOOPING-MIB HUAWEI-DHCP-SNOOPING-MIB HUAWEI-DIE-MIB HUAWEI-DIE-MIB HUAWEI-DNS-MIB

Category	мів
	HUAWEI-DLDP-MIB
	HUAWEI-ERPS-MIB
	HUAWEI-ERRORDOWN-MIB
	HUAWEI-ENERGYMNGT-MIB
	HUAWEI-EASY-OPERATION-MIB
	HUAWEI-ENTITY-EXTENT-MIB
	HUAWEI-ENTITY-TRAP-MIB
	HUAWEI-ETHARP-MIB
	HUAWEI-ETHOAM-MIB
	HUAWEI-FLASH-MAN-MIB
	HUAWEI-FWD-RES-TRAP-MIB
	HUAWEI-GARP-APP-MIB
	HUAWEI-GTL-MIB
	HUAWEI-HGMP-MIB
	HUAWEI-HWTACACS-MIB
	HUAWEI-IF-EXT-MIB
	HUAWEI-INFOCENTER-MIB
	HUAWEI-IPPOOL-MIB
	HUAWEI-IPV6-MIB
	HUAWEI-ISOLATE-MIB
	HUAWEI-L2IF-MIB
	HUAWEI-L2MAM-MIB
	HUAWEI-L2VLAN-MIB
	HUAWEI_LDT-MIB HUAWEI_LDR AND
	HUAWEI-LLDP-MIB HUAWEI-MAG ALITHEN MID
	HUAWEI-MAC-AUTHEN-MIB HUAWEI-MEMORY MIR
	HUAWEI-MEMORY-MIB HUAWEI-MFF-MIB
	HUAWEI-MFLP-MIB
	HUAWEI-MSTP-MIB
	HUAWEI-MULTICAST-MIB
	HUAWEI-NTPV3-MIB
	HUAWEI-PERFORMANCE-MIB
	HUAWEI-PERFMGMT-MIB
	HUAWEI-PORT-MIB
	HUAWEI-PORTAL-MIB
	HUAWEI-QINQ-MIB
	HUAWEI-RM-EXT-MIB
	HUAWEI-RRPP-MIB
	HUAWEI-SECURITY-MIB
	HUAWEI-SEP-MIB
	HUAWEI-SNMP-EXT-MIB
	HUAWEI-SSH-MIB
	HUAWEI-STACK-MIB
	HUAWEI-SWITCH-L2MAM-EXT-MIB

Category	MIB
	HUAWEI-SWITCH-SRV-TRAP-MIB
	HUAWEI-SYS-MAN-MIB
	HUAWEI-TCP-MIB
	HUAWEI-TFTPC-MIB
	HUAWEI-TRNG-MIB
	HUAWEI-UNIMNG-MIB
	HUAWEI-USA-MIB
	HUAWEI-XQOS-MIB

◯ NOTE

For more detailed information of MIBs supported by the CloudEngine S5735-L series, visit https://support.huawei.com/enterprise/en/switches/s5700-pid-6691579?category=reference-guides&subcategory=mib-reference.

Standard Compliance

Standard compliance list of the CloudEngine S5735-L series

Standard Organization	Standard or Protocol
IETF	RFC 768 User Datagram Protocol (UDP)
	RFC 792 Internet Control Message Protocol (ICMP)
	RFC 793 Transmission Control Protocol (TCP)
	RFC 826 Ethernet Address Resolution Protocol (ARP)
	RFC 854 Telnet Protocol Specification
	RFC 951 Bootstrap Protocol (BOOTP)
	RFC 959 File Transfer Protocol (FTP)
	RFC 1058 Routing Information Protocol (RIP)
	RFC 1112 Host extensions for IP multicasting
	RFC 1157 A Simple Network Management Protocol (SNMP)
	RFC 1256 ICMP Router Discovery
	RFC 1305 Network Time Protocol Version 3 (NTP)
	RFC 1349 Internet Protocol (IP)
	RFC 1493 Definitions of Managed Objects for Bridges
	RFC 1542 Clarifications and Extensions for the Bootstrap Protocol
	RFC 1643 Ethernet Interface MIB
	RFC 1757 Remote Network Monitoring (RMON)
	RFC 1901 Introduction to Community-based SNMPv2
	• RFC 1902-1907 SNMP v2
	RFC 1981 Path MTU Discovery for IP version 6
	RFC 2131 Dynamic Host Configuration Protocol (DHCP)
	RFC 2460 Internet Protocol, Version 6 Specification (IPv6)
	RFC 2461 Neighbor Discovery for IP Version 6 (IPv6)
	RFC 2462 IPv6 Stateless Address Auto configuration
	RFC 2463 Internet Control Message Protocol for IPv6 (ICMPv6)
	RFC 2474 Differentiated Services Field (DS Field)
	RFC 2863 The Interfaces Group MIB
	RFC 2597 Assured Forwarding PHB Group

Standard Organization	Standard or Protocol
	 RFC 2598 An Expedited Forwarding PHB RFC 2571 SNMP Management Frameworks RFC 2865 Remote Authentication Dial In User Service (RADIUS) RFC 3046 DHCP Option82 RFC 3513 IP Version 6 Addressing Architecture RFC 3579 RADIUS Support For EAP draft-grant-tacacs-02 TACACS+ RFC 6241 Network Configuration Protocol (NETCONF) RFC 6020 YANG - A Data Modeling Language for the Network Configuration Protocol (NETCONF)
IEEE	IEEE 802.1D Media Access Control (MAC) Bridges IEEE 802.1p Traffic Class Expediting and Dynamic Multicast Filtering IEEE 802.1Q Virtual Bridged Local Area Networks IEEE 802.1ad Provider Bridges IEEE 802.2 Logical Link Control IEEE Std 802.3 CSMA/CD IEEE Std 802.3ab 1000BASE-T specification IEEE Std 802.3ad Aggregation of Multiple Link Segments IEEE Std 802.3ar 10GE WEN/LAN Standard IEEE Std 802.3x Full Duplex and flow control IEEE Std 802.3z Gigabit Ethernet Standard IEEE 802.1ax/IEEE802.3ad Link Aggregation IEEE 802.1ax/IEEE802.3ad Link Aggregation IEEE 802.1ab Link Layer Discovery Protocol IEEE 802.1b Spanning Tree Protocol IEEE 802.1x Mapid Spanning Tree Protocol IEEE 802.1x Multiple Spanning Tree Protocol IEEE 802.1x Port based network access control protocol IEEE 802.3af DTE Power via MIDI IEEE 802.3az Energy Efficient Ethernet
ITU	 ITU SG13 Y.17ethoam ITU SG13 QoS control Ethernet-Based IP Access ITU-T Y.1731 ETH OAM performance monitor
MEF	 MEF 2 Requirements and Framework for Ethernet Service Protection MEF 9 Abstract Test Suite for Ethernet Services at the UNI MEF 11 UNI Requirements and Framework MEF 15 Requirements for Management of Metro Ethernet Phase 1 Network Elements MEF 17 Service OAM Framework and Requirements MEF 20 UNI Type 2 Implementation Agreement MEF 23 Class of Service Phase 1 Implementation Agreement XMODEM/YMODEM Protocol Reference

◯ NOTE

The listed standards and protocols are fully or partially supported by Huawei switches. For details, visit http://e.huawei.com/en or contact your local Huawei sales office.

Ordering Information

Model	Product Description
CloudEngine S5735-L8T4S- A-V2	CloudEngine S5735-L8T4S-A-V2 (8*10/100/1000BASE-T ports, 4*GE SFP ports, AC power)
CloudEngine S5735-L8P4S-A-V2	CloudEngine S5735-L8P4S-A-V2 (8*10/100/1000BASE-T ports, 4*GE SFP ports, PoE+, AC power)
CloudEngine S5735-L8T4X- QA-V2	CloudEngine S5735-L8T4X-QA-V2(8*10/100/1000BASE-T ports, 4*10GE SFP+ ports, AC power, Fanless)
CloudEngine S5735-L8P4X-QA-V2	CloudEngine S5735-L8P4X-QA-V2(8*10/100/1000BASE-T ports, 4*10GE SFP+ ports, PoE+, AC power, Fanless)
CloudEngine S5735- L10T4X-A-V2	CloudEngine S5735-L10T4X-TA-V2 (10*10/100/1000BASE-T ports, 4*10GE SFP+ ports, AC power)
CloudEngine S5735- L10T4X-TA-V2	CloudEngine S5735-L10T4X-TA-V2 (10*10/100/1000BASE-T ports, 4*10GE SFP+ ports, HTM, AC power)
CloudEngine S5735- L8P2T4X-A-V2	CloudEngine S5735-L8P2T4X-TA-V2 (8*10/100/1000BASE-T ports(PoE+), 2*10/100/1000BASE-T ports, 4*10GE SFP+ ports, AC power)
CloudEngine S5735- L8P2T4X-TA-V2	CloudEngine S5735-L8P2T4X-TA-V2 (8*10/100/1000BASE-T ports(PoE+), 2*10/100/1000BASE-T ports, 4*10GE SFP+ ports, HTM, AC power)
CloudEngine S5735- L16T4S-A-V2	CloudEngine S5735-L16T4S-A-V2 (16*10/100/1000BASE-T ports, 4*GE SFP ports, AC power)
CloudEngine S5735- L16T4X-QA-V2	CloudEngine S5735-L16T4X-QA-V2 (16*10/100/1000BASE-T ports, 4*10GE SFP+ ports, AC power, Fanless)
CloudEngine S5735- L24T4S-A-V2	CloudEngine S5735-L24T4S-A-V2 (24*10/100/1000BASE-T ports, 4*GE SFP ports, AC power)
CloudEngine S5735- L24P4S-A-V2	CloudEngine S5735-L24P4S-A-V2 (24*10/100/1000BASE-T ports, 4*GE SFP ports, PoE+, AC power)
CloudEngine S5735- L24T4X-QA-V2	CloudEngine S5735-L24T4X-QA-V2 (24*10/100/1000BASE-T ports, 4*10GE SFP+ ports, AC power, Fanless)
CloudEngine S5735- L24T4XE-A-V2	CloudEngine S5735-L24T4XE-A-V2 (24*10/100/1000BASE-T ports, 4*10GE SFP+ ports, 2*stack ports, AC power)
CloudEngine S5735- L24T4XE-D-V2	CloudEngine S5735-L24T4XE-D-V2 (24*10/100/1000BASE-T ports, 4*10GE SFP+ ports, 2*stack ports, DC power)
CloudEngine S5735- L24P4XE-A-V2	CloudEngine S5735-L24P4XE-TA-V2 (24*10/100/1000BASE-T ports, 4*10GE SFP+ ports, 2*stack ports, PoE+, AC power)
CloudEngine S5735- L24P4XE-TA-V2	CloudEngine S5735-L24P4XE-TA-V2 (24*10/100/1000BASE-T ports, 4*10GE SFP+ ports, 2*stack ports, PoE+, HTM, AC power)
CloudEngine S5735- L48T4S-A-V2	CloudEngine S5735-L48T4S-A-V2 (48*10/100/1000BASE-T ports, 4*GE SFP ports, AC power)
CloudEngine S5735-	CloudEngine S5735-L48LP4S-A-V2 (48*10/100/1000BASE-T ports, 4*GE SFP ports, PoE+,

Model	Product Description
L48LP4S-A-V2	AC power)
CloudEngine S5735- L48P4XE-A-V2	CloudEngine S5735-L48P4XE-A-V2 (48*10/100/1000BASE-T ports, 4*10GE SFP+ ports, 2*stack ports, PoE+, 1*AC power)
CloudEngine S5735- L48T4XE-TA-V2	CloudEngine S5735-L48T4XE-TA-V2 (48*10/100/1000BASE-T ports, 4*10GE SFP+ ports, 2*stack ports, PoE+, HTM, AC power)
CloudEngine S5735- L48T4XE-D-V2	CloudEngine S5735-L48T4XE-D-V2 (48*10/100/1000BASE-T ports, 4*10GE SFP+ ports, 2*stack ports, PoE+, PoE+, DC power)
CloudEngine S5735- L48P4XE-A-V2	CloudEngine S5735-L48P4XE-A-V2 (48*10/100/1000BASE-T ports, 4*10GE SFP+ ports, 2*stack ports, PoE+, AC power)
CloudEngine S5735- L48LP4XE-A-V2	CloudEngine S5735-L48LP4XE-A-V2 (48*10/100/1000BASE-T ports, 4*10GE SFP+ ports, 2*stack ports, PoE+, 1*AC power)
PAC1000S56-EB	1000W AC PoE power module, can be used in CloudEngine S5735-L48P4XE-A-V2
PAC1000S56-DB	1000W AC PoE power module, can be used in CloudEngine S5735-L48P4X-A
N1-S57L-M-Lic	S57XX-L Series Basic SW,Per Device
N1-S57L-M-SnS1Y	S57XX-L Series Basic SW,SnS,Per Device,1Year
N1-S57L-F-Lic	N1-CloudCampus,Foundation,S57XX-L Series,Per Device
N1-S57L-F-SnS	N1-CloudCampus,Foundation,S57XX-L Series,SnS,Per Device
N1-S57L-A-Lic	N1-CloudCampus,Advanced,S57XX-L Series,Per Device
N1-S57L-A-SnS	N1-CloudCampus,Advanced,S57XX-L Series,SnS,Per Device
N1-S57L-FToA-Lic	N1-Upgrade-Foundation to Advanced, S57XX-L, Per Device
N1-S57L-FToA-SnS	N1-Upgrade-Foundation to Advanced,S57XX-L,SnS,Per Device

More Information

For more information about Huawei Campus Switches, visit http://e.huawei.com or contact us in the following ways:

- Global service hotline: http://e.huawei.com/en/service-hotline
- Logging in to the Huawei Enterprise technical support website: http://support.huawei.com/enterprise/
- Sending an email to the customer service mailbox: support_e@huawei.com

$\textbf{Copyright} \circledcirc \textbf{Huawei Technologies Co., Ltd. 2023. All rights reserved.}$

No part of this document may be reproduced or transmitted in any form or by any means without prior written consent of Huawei Technologies Co., Ltd.

Trademarks and Permissions

WHUAWEI and other Huawei trademarks are trademarks of Huawei Technologies Co., Ltd.

All other trademarks and trade names mentioned in this document are the property of their respective holders.

Notice

The purchased products, services and features are stipulated by the contract made between Huawei and the customer. All or part of the products, services and features described in this document may not be within the purchase scope or the usage scope. Unless otherwise specified in the contract, all statements, information, and recommendations in this document are provided "AS IS" without warranties, guarantees or representations of any kind, either express or implied.

The information in this document is subject to change without notice. Every effort has been made in the preparation of this document to ensure accuracy of the contents, but all statements, information, and

Huawei Technologies Co., Ltd.

Address:Huawei Industrial Base Bantian, Longgang Shenzhen 518129 People's Republic of China

Website:e.huawei.com

recommendations in this document do not constitute a warranty of any kind, express or implied.